BUTTE COUNTY TREASURER

Dick Puelicher
Treasurer-Tax Collector
25 County Center Drive
Oroville, CA 95965-3384
530 538-7576
Fax 530 538-7648

April 14, 2006

To: Interested Parties

The attached investment report for March 31, 2006 is submitted in accordance with the Butte County Statement of Investment Policy dated July 1, 2005. In addition, Quarterly Investment Reports are made available on the Treasurer-Tax Collector website at http://www.buttecounty.net/ttc.

All investments are in compliance with this policy. There is sufficient liquidity for the treasury pool to meet expected expenditures during the next six months, which is demonstrated in the Investment Report Summary for April through September.

Investments are marked to market monthly based a current market price determined by US Bancorp Investments.

If you have any questions regarding this letter or the investment report, please feel free to give us a call at 538-7443.

Yours truly,

Linda Barnes
Butte County Assistant Treasurer-Tax Collector

cc: Butte County Board of Supervisors
Butte County Auditor-Controller
Butte County Superintendent of Schools
Butte County District Attorney
Butte County Sheriff
Butte County Schools-JPA
Treasury Oversight Committee
Butte-Glenn Community College
Special Districts
CDIAC

BUTTE COUNTY TREASURY

QUARTERLY INVESTMENT REPORT SUMMARY

MARCH 2006

GENERAL STATISTICS

Investment Portfolio*		$	384,106,653
Actively Managed Investment Portfolio**	(Par Value)	$	329,605,173
Average Days to Maturity of Securities			728
Yield To Maturity (unweighted)			4.164%

PERFORMANCE

Annual Projected Earnings**	$	13,724,759
State Treasury Yield (LAIF)		4.142%
Difference (Butte vs State) in Yield		0.022%
Difference (Butte vs State) Annual Projected Earnings**	$	72,513

SIX MONTH LIQUIDITY PROJECTIONS

Estimated Cash Receipts for Next Six Months	$	410,850,000	
Estimated Disbursements for Next Six Months	$	(450,300,000)	
Estimated Net Cash Flow (April through September)***	$	(39,450,000)	A
Securities Maturing	$	56,235,000	B
Local Agency Investment Fund / Cal Trust (Total)	$	38,958,579	C
Total Liquidity Next Six Months	$	55,743,579	A+B+C
Estimated Cash Available for Long Term Investment	$	15,000,000	
Remaining Available Liquidity	$	40,743,579	

* Excluding Investments With Trustees
** Based on actively managed portfolio (excluding school bond and trust investments)
*** Includes TRAN (Tax and Revenue Anticipation Notes) receipts and disbursements

BUTTE COUNTY TREASURER - INVESTMENT REPORT

March 31, 2006

	AVERAGE PORTFOLIO MATURITY	AVERAGE PORTFOLIO YIELD
DIRECT INVESTMENTS'	825 Days	4.150%
COMBINED PORTFOLIO*'	728 Days	4.164%

	Cost Carried	Monthly Yield
LOCAL AGENCY INVESTMENT FUND (LAIF)	28,860,887.71	4.142%
CAL TRUST	10,097,691.33	4.611%

	Cost Carried	Issue Date	Maturity Date	Quarterly Yield
BUTTE COUNTY SOLAR ENERGY PROJECT LOAN	891,593.64	2/24/2004	6/30/2006	3.890%

CERTIFICATES OF DEPOSIT

	Acct. No.	Cost Carried	Issue Date	Maturity Date	Nominal Rate	Annual Yield
TRI-COUNTIES BANK	044000483	500,000.00	4/24/2002	4/24/2007	5.120%	5.250%
	TOTAL OF CD'S:	500,000.00				

FEDERAL AGENCY NOTES - Credit Rating = AAA

Agency#	Issuer	Cusip	Par Value	Market Value	Cost Carried	Purchased	Matures	Annual Yield
161	FFCB	31331LFM5	3,000,000.00	3,000,000.00	2,994,776.48	4/19/2001	4/17/2006	5.555%
162	FHLB	3133MEU66	3,000,000.00	3,000,937.50	2,999,277.38	5/15/2001	5/15/2006	5.431%
166	FFCB	31331LKB3	5,000,000.00	5,004,687.50	4,998,193.07	7/3/2001	6/15/2006	5.583%
168	FFCB	31331LMQ8	5,000,000.00	5,007,812.50	5,004,955.87	8/3/2001	7/25/2006	5.270%
169	FAMCA	31315MBU9	5,000,000.00	5,004,795.00	5,001,393.84	8/3/2001	7/26/2006	5.285%
170	FHLB	3133MEU66	5,000,000.00	5,001,562.50	5,000,872.27	8/6/2001	5/15/2006	5.333%
173	FHLB	3133MKED5	2,000,000.00	1,996,875.00	1,996,766.60	12/10/2001	11/15/2006	5.059%
177	FHLMC	3134A4NWO	5,000,000.00	4,989,062.50	4,986,707.30	3/15/2002	3/15/2007	5.180%
181	FHLB	3133MNPQ8	7,000,000.00	6,982,500.00	6,981,266.73	5/15/2002	5/15/2007	5.080%
184	FNMA	31359MNP4	5,000,000.00	4,946,875.00	5,028,700.04	8/7/2002	7/15/2007	3.825%
186	FFCB	31331RMX0	3,020,000.00	3,058,915.72	3,146,698.10	1/14/2003	1/14/2008	3.523%
187	FNMA	31359MQM8	5,000,000.00	4,845,312.50	4,976,332.98	1/15/2003	1/15/2008	3.510%
194	FFCB	31331QZP5	5,000,000.00	4,860,937.50	4,991,754.52	4/16/2003	4/16/2008	3.673%
195	FHLMC	3128X1CD7	5,000,000.00	4,842,930.00	5,000,000.00	5/21/2003	5/21/2008	3.500%
196	FHLMC	3128X1EB9	5,000,000.00	4,815,625.00	4,999,609.58	6/4/2003	6/4/2008	3.253%
197	FHLB	3133MYYU5	5,000,000.00	4,817,187.50	4,998,438.34	6/5/2003	6/5/2008	3.264%
198	FHLB	3133MYZX8	5,000,000.00	4,792,187.50	5,000,000.00	6/2/2003	6/2/2008	3.000%
200	FHLB	3133X2BZ7	5,000,000.00	4,821,875.00	4,969,462.27	12/2/2003	11/14/2008	3.850%
201	FHLB	3133X2BZ7	5,000,000.00	4,821,875.00	4,991,062.46	12/10/2003	11/14/2008	3.690%
202	FHLB	3133X0LJ6	5,000,000.00	4,853,125.00	5,014,666.67	12/10/2003	8/15/2008	3.620%
203	FNMA	31359MEK5	5,000,000.00	5,023,437.50	5,204,802.63	1/15/2004	1/15/2009	3.737%
204	FFCB	31331TRH6	5,000,000.00	4,845,312.50	4,999,132.67	1/28/2004	7/28/2008	3.633%
205	FNMA	3136F45D2	5,000,000.00	4,854,687.50	4,998,500.27	1/30/2004	1/30/2009	4.011%
206	FHLMC	3134A4RH9	5,000,000.00	4,893,750.00	5,055,579.22	3/5/2004	9/15/2007	2.710%
208	FHLB	3133M7N77	3,980,000.00	4,033,481.25	4,210,081.64	3/5/2004	2/17/2009	3.431%
209	FHLMC	3133X56B9	5,000,000.00	4,754,687.50	5,000,000.00	3/30/2004	3/30/2009	3.320%
210	FHLB	3128X2R80	2,000,000.00	1,929,908.00	1,999,785.21	3/29/2004	9/28/2007	2.633%
211	FHLB	3133X53J5	2,235,000.00	2,218,935.94	2,235,000.00	3/29/2004	6/29/2006	2.111%
212	FHLB	3133X5HP6	5,000,000.00	4,809,375.00	5,000,000.00	3/29/2004	12/28/2007	2.749%
213	FHLB	3133X5ME5	3,330,000.00	3,277,968.75	3,330,000.00	4/20/2004	10/20/2006	2.250%
214	FNMA	3136F5JW2	3,000,000.00	2,894,062.50	2,998,543.43	4/1/2004	10/1/2007	2.651%
215	FHLB	3133X5NT1	4,000,000.00	3,918,750.00	3,999,818.12	4/19/2004	1/19/2007	2.504%
216	FNMA	31359MTF0	5,000,000.00	4,851,562.50	5,061,247.33	3/26/2004	9/15/2008	3.220%
217	FNMA	31359MRW5	5,000,000.00	4,776,562.50	4,993,666.67	3/29/2004	5/19/2008	2.929%
218	FHLMC	3128X2ME2	5,000,000.00	4,842,187.50	5,056,052.56	3/29/2004	1/12/2009	3.465%
219	FHLMC	3134A4UQ5	5,000,000.00	4,775,000.00	4,980,662.52	4/15/2004	4/15/2009	3.495%
220	FFCB	31331TD40	5,000,000.00	4,776,562.50	4,975,433.85	4/15/2004	4/15/2009	3.655%
221	FHLMC	3128X3WY5	3,500,000.00	3,375,641.50	3,495,435.37	12/10/2004	9/22/2009	4.040%
222	FHLMC	3128X1PN1	2,000,000.00	1,889,198.00	1,968,725.82	12/13/2004	7/9/2009	3.740%
223	FHLMC	3128X3SL8	2,750,000.00	2,688,984.38	2,764,545.70	12/13/2004	7/30/2009	4.206%
224	FHLMC	3128X3VA8	2,000,000.00	1,931,200.00	2,000,000.00	12/15/2004	9/1/2009	4.124%
228	FHLMC	3134A33L8	3,000,000.00	3,199,687.50	3,276,229.81	3/15/2005	3/15/2010	4.410%
229	FHLMC	3128X35R0	3,000,000.00	2,911,074.00	2,981,174.34	3/11/2005	3/1/2010	4.552%
230	FFCB	31331STD5	3,000,000.00	2,948,437.50	3,002,699.34	4/5/2005	4/5/2010	4.627%
231	FHLMC	3128X34V2	3,000,000.00	2,896,431.00	2,988,472.53	6/17/2005	2/22/2010	4.346%
232	FFCB	31331SZQ9	3,370,000.00	3,226,775.00	3,338,811.43	6/21/2005	6/10/2010	4.230%
233	FHLB	3133XBTH8	3,000,000.00	2,900,625.00	3,002,160.26	6/21/2005	6/11/2010	4.230%
234	FHLB	3133XCEQ2	3,000,000.00	2,907,187.50	2,975,261.26	7/27/2005	7/13/2010	4.582%
235	FHLB	3133XCUR2	3,000,000.00	2,918,437.50	3,025,067.96	9/15/2005	9/10/2010	4.290%
236	FHLMC	3128X4GL9	3,000,000.00	2,956,050.00	3,000,000.00	9/19/2005	8/4/2010	4.790%

Agency#	Issuer	Cusip	Par Value	Market Value	Cost Carried	Purchased	Matures	Annual Yield
237	FFCB	3133ITBZ3	3,000,000.00	2,919,375.00	3,005,328.06	9/21/2005	8/27/2010	4.405%
238	FFCB	31331H2X4	5,000,000.00	5,115,625.00	5,168,715.19	10/3/2005	9/14/2007	4.382%
239	FHLB	3133MBKX4	1,570,000.00	1,612,684.38	1,642,769.10	10/3/2005	5/15/2007	4.383%
240	FHLB	3133XCTV5	3,000,000.00	2,972,812.50	3,000,000.00	10/11/2005	9/1/2010	5.000%
241	FAMCA	31315PAP4	3,000,000.00	2,938,074.00	2,992,718.66	10/13/2005	10/12/2010	4.680%
242	FFCB	31331VDJ2	3,000,000.00	2,946,562.50	3,003,420.00	10/21/2005	10/20/2010	4.674%
243	FHLB	3133XCE25	3,000,000.00	2,956,875.00	2,976,428.96	10/26/2005	10/26/2007	4.600%
244	FFCB	31331HE29	2,500,000.00	2,699,218.75	2,735,113.64	10/28/2005	2/9/2010	4.744%
246	FHLMC	3128X4HN4	3,000,000.00	2,975,112.00	2,988,529.92	12/14/2005	9/1/2010	5.095%
247	FFCB	31331VLW4	3,000,000.00	2,956,875.00	3,003,879.88	1/6/2006	12/23/2010	4.770%
248	FHLB	3133XDNH0	3,000,000.00	2,967,187.50	2,995,800.00	1/4/2006	11/1/2010	5.160%
249	FHLMC	313397YA3	13,000,000.00	12,873,466.71	12,748,955.56	1/6/2006	6/13/2006	4.549%
251	FHLMC	3128X3UX9	5,000,000.00	4,950,000.00	4,963,703.13	1/9/2006	9/22/2006	4.596%
252	FHLMC	3128X4YG0	3,000,000.00	2,977,485.00	2,999,250.00	1/12/2006	1/5/2011	5.256%
253	FHLB	3133MDBT9	3,000,000.00	3,081,562.50	3,128,400.00	2/15/2006	2/15/2011	4.900%
254	FHLMC	3128X4ZY0	3,000,000.00	2,976,036.00	2,980,800.00	2/2/2006	2/1/2011	5.272%
255	FHLMC	3128X2ZQ1	3,000,000.00	2,863,125.00	2,887,590.00	3/2/2006	2/24/2011	4.984%
256	FHLB	3133XENX39	3,000,000.00	2,964,375.00	2,985,330.00	3/13/2006	3/11/2011	4.984%
257	FHLMC	3128X4K67	3,000,000.00	2,989,026.00	3,000,000.00	3/7/2006	3/7/2008	5.250%
258	FHLB	3133XBXU4	3,000,000.00	2,959,687.50	2,964,946.43	3/3/2006	6/13/2007	4.950%
259	FHLMC	3128X4J44	3,000,000.00	2,992,017.00	3,000,000.00	3/3/2006	8/24/2007	5.019%
			279,255,000.00	274,378,220.87	280,169,502.97			
					84,148.34			
			TOTAL OF AGENCY NOTES:		280,253,651.31			

FHLB - Federal Home Loan Bank
FNMA - Fed National Mortgage Corp.
FHLMC - Fed Home Loan Mortgage
FAMCA- Fed. Ag. Mortgage Corp.
FFCB - Federal Farm Credit Bank

ASSET-BACKED SECURITIES

		Cusip	Par	Market Value	Cost Carried	Purchased	Matures	Ann'ld. Yield
1	DISCOVER	25466KDU0	10,000,000.00	10,017,599.00	10,048,046.88	1/10/2006	6/15/2006	4.601%
	Rating= AAA							
			10,000,000.00	10,017,599.00	10,048,046.88		DISCOVER CARD MASTER TRUST	
				Accrued Int. Purchased:	39,930.56			
			TOTAL OF ASSET BACKED SECURITIES:		10,087,977.44			

SUBTOTAL PAR VALUE:	329,605,172.68	(SEE CHARTS)		
			{Short term (less than 12 months)	110,282,718.08
SUBTOTAL INVESTMENT PORTFOLIO------>		330,691,801.43	{Long term (more than 12 months)	220,409,083.35
				330,691,801.43

SCHOOL BOND PROCEEDS

	Par Value		Cost Carried	Purchased	Matures
CHICO UNIFIED BOND "A"					
LAIF	9,804,884.20		9,804,884.20	07/31/1998	N/A
		TOTAL OF CUSD BONDS:	9,804,884.20		
PARADISE UNIFIED BOND "M"					
LAIF	1,651,258.98		1,651,258.98	12/31/1995	N/A
		TOTAL OF PUSD BONDS:	1,651,258.98		
OROVILLE HIGH SCHOOL "A"					
LAIF	126,234.17		126,234.17	08/14/03	N/A
OROVILLE HIGH SCHOOL "B"					
LAIF	1,873.85		1,873.85	07/08/04	
		TOTAL OF OROVILLE HIGH SCHOOL BONDS:	128,108.02		
BUTTE/GLENN COMMUNITY COLLEGE BOND "A"					
LAIF	2,888,828.85		2,888,828.85	06/06/02	N/A
BUTTE/GLENN COMMUNITY COLLEGE BOND "B"					
LAIF	37,142,900.36		37,142,900.36	07/19/05	N/A
		TOTAL OF BUTTE/GLENN COLLEGE BONDS:	40,031,729.21		
THERMALITO SCHOOL BOND "M"					
LAIF	1,798,871.17		1,798,871.17	7/8/2005	N/A
		TOTAL OF THERMALITO SCHOOL BONDS:	1,798,871.17		
TOTAL SCHOOL BOND PROCEEDS:			53,414,851.58		

SUBTOTAL INVESTMENT PORTFOLIO: 384,106,653.01

TOTAL INVESTMENTS WITH TRUSTEES

Par Value	Market Value	Book Value (Cost Carried)
24,416,115.14	24,366,328.74	24,374,529.55 (SEE PAGE 3, "INVENTORY OF INVESTMENTS MANAGED BY TRUSTEES", FOR DETAIL)

TOTAL INVESTMENT PORTFOLIO: 408,481,182.56

* Investment portfolio excluding State Treasurer's Local Agency Investment Fund, Bonds and Investments With Trustees
**Investment portfolio including State Treasurer's Local Agency Investment Fund but excluding Bonds and Investments With Trustees

COUNTY OF BUTTE
INVESTMENTS UNDER MANAGEMENT OF TRUSTEES
AS OF 3/31/06

LOAN PROGRAM	INVESTMENT TYPE	PURCHASE DATE	MATURITY DATE	DESCRIPTION	CUSIP#	ANNUAL YIELD	PAR VALUE	MARKET VALUE	BOOK VALUE
2003 REFUNDING COP									
U.S. BANK, TRUSTEE									
Expense Fund #[redacted] 6106	Money Market			First Amer Treas Oblig FD CL D		4.09%	16,328.42	16,328.42	16,328.42
Program Fund #[redacted] 6105	Money Market			First Amer Treas Oblig FD CL D		6.39%	15.65	15.65	15.65
Reserve Fund #[redacted] 6101	Money Market			First Amer Treas Oblig FD CL D		4.09%	8,856.93	8,856.93	8,856.93
	U.S. Treas/Agency	2/22/2005	2/15/2008	FHLB of 2/05/03	3133MVZA4	3.47%	520,000.00	504,077.60	513,260.80
Lease Payment #[redacted] 6100	Money Market			First Amer Treas Oblig FD CL D		3.76%	79.75	79.75	79.75
SUBTOTAL							545,280.75	529,358.35	538,541.55
2004 PENSION OBLIGATION BONDS									
WELLS FARGO BANK, TRUSTEE									
Series A Bond Fund #[redacted] 1106	Money Market			Government MMF Service Fund #743		4.123%	38,765.56	38,765.56	38,765.56
	Commercial Paper	9/19/2005	6/1/2006	General Electric Credit Corp	36959JF16	3.979%	846,000.00	839,333.52	822,809.03
Interest Rate Stabilization Fund #[redacted] 1109	Money Market			Government MMF Service Fund #743		4.123%	1,555,410.34	1,555,410.34	1,555,410.34
	U.S. Treas/Agency	1/25/2005	7/21/2006	FHLB of 1/10/05	3133XACS4	3.310%	1,500,000.00	1,492,035.00	1,498,665.00
	U.S. Treas/Agency	8/08/2005	7/15/2006	FHLMC of 7/16/01	3134A4GK4	4.126%	3,000,000.00	3,003,750.00	3,037,380.00
Series B Interest Fund #[redacted] 1301	Money Market			Government MMF Service Fund #743		4.123%	340,287.51	340,287.51	340,287.51
	U.S. Treas/Agency	9/19/2005	6/29/2006	FHLMC Discount Note	313397YS4	3.906%	170,000.00	168,045.00	164,935.09
Series C Interest Fund #[redacted] 1501	Money Market			Government MMF Service Fund #743		4.123%	188,872.70	188,872.70	188,872.70
	Commercial Paper	9/19/2005	6/1/2006	General Electric Credit Corp	36959JF16	3.979%	695,000.00	689,523.40	675,948.31
SUBTOTAL							8,334,336.11	8,316,023.03	8,323,073.54
2004 WORKERS COMPENSATION FUNDING									
WELLS FARGO BANK, TRUSTEE									
Trust Fund #[redacted] 0600	Money Market			Government MMF Service Fund #743		4.123%	209,372.70	209,372.70	209,372.70
	Annuity Contract	11/03/2004	5/01/2008	Transamerica Life Ins & Annuity Co.		3.050%	13,691,274.29	13,691,274.29	13,691,274.29
Debt Service Fund #[redacted] 0602	Money Market			Government MMF Service Fund #743		4.123%	326,113.67	326,113.67	326,113.67
Custodial Account #[redacted] 1600	Money Market			Government MMF Service Fund #743		4.123%	737.62	737.62	737.62
	Commercial Paper	2/09/2006	6/30/2006	General Electric Credit Corp		4.710%	1,309,000.00	1,293,449.08	1,285,416.18
SUBTOTAL							15,536,498.28	15,520,947.36	15,512,914.46

	PAR VALUE	MARKET VALUE	BOOK VALUE
GRAND TOTAL	**24,416,115.14**	**24,366,328.74**	**24,374,529.55**

Investments by Type

Federal Home Loan Bank	FHLB	$94,115,000
Fed Home Loan Mortgage Corp	FHLMC	$95,250,000
Fed National Mortgage Assn	FNMA	$28,000,000
Federal Farm Credit Bank	FFCB	$53,890,000
Fed Agriculture Mortgage Corp	FAMCA	$8,000,000
Local Agency Investment Fund	LAIF	$28,860,888
CAL TRUST - Pooled Investments	CALTRUST	$10,097,691
Asset Backed Securities, CDs, Solar	OTHER	$11,391,594

Investments by Maturity & Yield

CAL TRUST	4.611%	$10,097,691
LAIF	4.142%	$28,860,888
01-12 mos	4.479%	$71,456,594
13-36 mos	3.747%	$133,070,000
37-60 mos	4.544%	$86,120,000
TOTAL PAR VALUE		$329,605,173

*Investments managed by Trustees are not included

INVESTMENTS BY TYPE

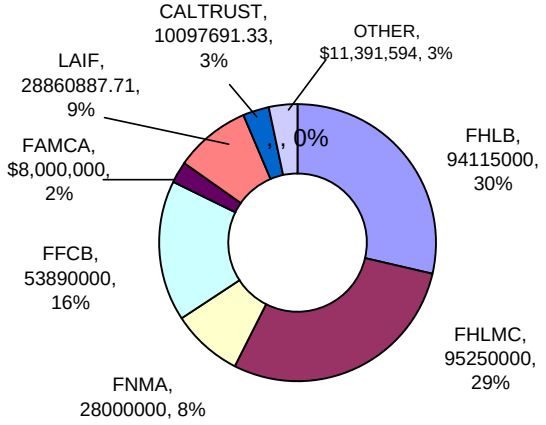

INVESTMENTS BY MATURITY & YIELD

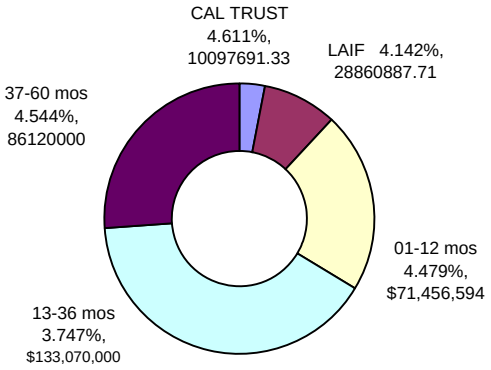

BUTTE COUNTY TREASURY FUND BALANCE NET OF TRAN/BONDS

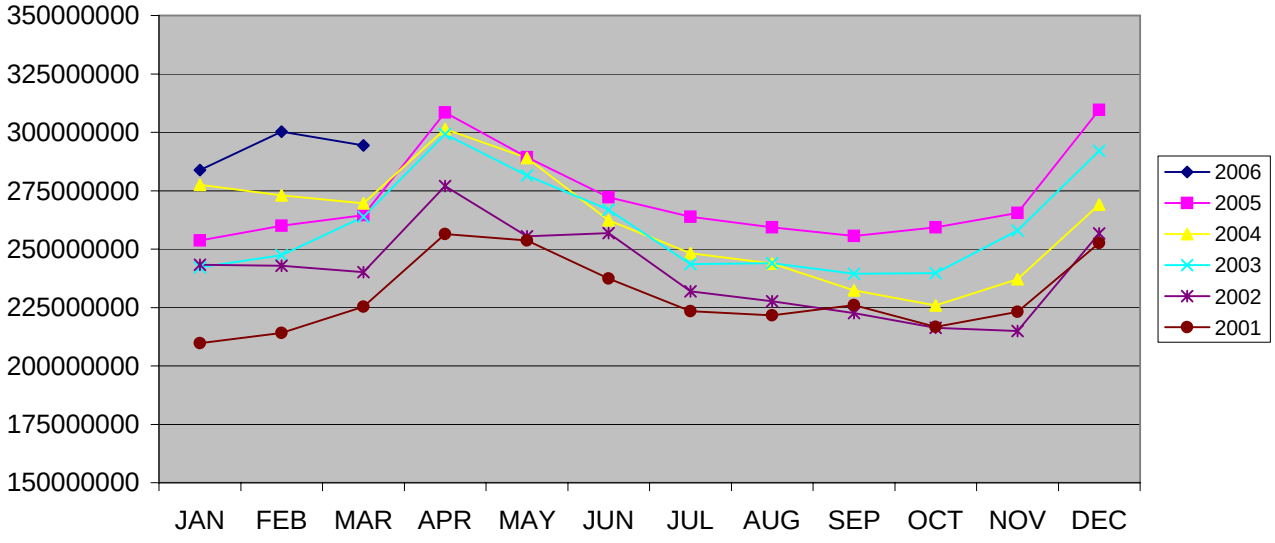

* The above chart demonstrates general ledger fund balances net of Tax and Revenue Anticipation Note (TRAN) and Bond Activity.